

# **EMPLOYMENT PLAN 2015**

# Australia

# **CONTENTS**

1. Employment and labour market outlook	3
2. Employment challenges for Australia	4
3. Current policy settings and new commitments	6
4. Report on the implementation of Australia's G20 Employment Plan	20

The Australian Government has embarked on a comprehensive Economic Action Strategy to provide the right conditions to drive growth and create jobs, restore the structural integrity of government finances, and support continued improvements in national living standards. Measures outlined in Australia's Employment Plan will facilitate job creation, lift labour force participation and better match skills with jobs.

# 1. Employment and labour market outlook

The Australian economy is expected to strengthen over coming years, as it continues to transition from mining investment-led growth to broader-based drivers of economic activity. Economic growth is forecast to be  $2^{3/4}$  per cent in 2015–16, before increasing to around  $3^{1/4}$  per cent in 2016–17.

The unemployment rate has been broadly steady in 2015 at around 61/4 per cent. It is expected to peak at 6½ per cent in 2015-16 and then decline with stronger employment growth.

Table 1a: Economic and labour market conditions, 2008 (LHS) and 2014 (RHS)									
	Real GI	OP growth	GDP per capita (USD terms)		Employment growth		Employ population		
Australia	2.5	2.7	\$41,863	\$43,978	2.8	0.9	62.7	60.7	
G20 median	1.4	2.1	\$33,978	\$32,404	1.1	1.0	57.7	57.3	
	Unemplo	oyment rate		Incidence of long-term unemployment		Youth unemployment rate		Proportion of youth not in employment, education or training (NEET aged 15-29, %) (b)	
Australia	4.2	6.1	14.9	21.8	9.0	13.3	10.5	12.6	
G20 median	6.2	6.2	26.9	32.1	n/a	16.0	17.0	18.0	
	Participation	on rate (15+) (c)	Female participation rate (15+) (c)		Working ago participa				
Australia	65.5	64.6	58.5	58.6	76.5	76.3	1		
G20 median	60.2	60.0	50.4	51.8	72.2	72.7			

Table 1b: Key policy indicators, 2008 (LHS) and 2014 (RHS)								
	Minimum wage (%	6 of average wage)	Gini coefficient (d)		School completion rate			
Australia	45.0	44.0	0.336	0.333	83.3	85.3		
G20 median	34.9	35.1	0.341	n/a	78.2	83.2		
	Collective bargaining coverage (e)		Year 12 or equivalent attainment			alent attainment	Tertiary educational	
			(25 t	o 64)	attainment	(25 to 64)		
Australia	39.8	41.1	69.9	76.4	36.1	39.5		
G20 median	n/a	n/a	69.8	74.2	n/a	n/a		

Notes for Tables 1a and 1b: Percentage figures, except in the case of GDP per capita and the Gini coefficient. Growth figures are percentage change on previous year unless otherwise indicated. The Gini coefficient is a measure of income distribution ranging from 0 (complete equality) to 1 (complete inequality). Data for the incidence of long-term unemployed are expressed as the percentage of all unemployed people. Point-in-time data is for the 2008 or 2014 calendar years or June quarter 2008 and June quarter 2014. Time periods were selected on the basis of data availability and consistency across G20 Employment Plans. GDP per capita in constant price in PPPs ('International US dollar', base year 2010). Education data are for 2008 (LHS) and 2012-2013 (RHS). Minimum wage data are for 2008 (LHS) and 2013 (RHS).n/a denotes not available.

Sources: Data collated by the ILO/OECD for the G20 Employment Working Group meeting in July 2015, unless otherwise indicated.

- (a) Employment to population ratio data sourced from Australian Bureau of Statistics (ABS), Labour Force, Australia, (Cat. No. 6202.0) September 2015.
- (b) NEET data sourced from the ILO/OECD report, Feasibility of setting a quantitative youth target, Table A1.4, page 15.
- (c) Department of Employment calculations based on OECD stat short-term labour market statistics.
- (d) OECD Income Distribution database and ABS, Household Income and Wealth Distribution (Cat No 6523.0), 2013-14.
- (e) ABS, Employee Earnings and Hours (Cat. No. 6306.0), May 2012 and May 2014.

Table 2: Labour market forecasts for 2016-17					
Employment growth Unemployment rate Participation rate					
2 per cent	6½ per cent	64³/₄ per cent			

Source: Australian Government, Budget Strategy and Outlook: Budget Paper No. 1, 2015-16.

# 2. Employment challenges for Australia

Australia faces a mix of challenges to increase labour force participation and support greater job creation so that more Australians can benefit from work.

# Challenge: Boosting labour force participation

Population ageing poses a challenge to many advanced countries, including Australia. The labour force participation rate for people aged 15 years and over is projected to fall to less than 63 per cent by 2054-55, compared with around 65 per cent today. This is expected to generate fiscal pressures through a smaller labour force and income tax base as well as increased demand for age-related payments and services. Improving workforce participation rates for groups with potential for higher participation is not only a pathway to boost Australia's productive capacity, but can improve equity and opportunity for all Australians. For example, Australia has a gender gap in participation; while Indigenous Australians, mature age Australians and people with disability also have much lower participation rates than the general population.

Despite having in place the building blocks for strong participation, the rate of women's workforce participation in Australia (around 71 per cent) is well behind that of men (around 82 per cent). There are nearly two million Australian women of working age (15-64 years) who are not in paid work or studying full-time. A range of barriers result in women being less likely than men to do paid work, for example, women are more likely than men to spend hours doing unpaid work.

### Challenge: Addressing long-term unemployment

Earlier this century, Australia achieved a substantial decline in long-term unemployment, which reached a 20-year low in July 2008. The number of long-term unemployed has since tripled. 'Hidden unemployment' is also high, with many people giving up the search for work and becoming 'discouraged workers'. Addressing this problem is important; both to ensure thousands of Australians do not face long-term exclusion from work, and to improve the long-term economic and fiscal outlook by avoiding the erosion of skills and job readiness caused by prolonged absence from the workforce.

### Challenge: Youth unemployment

Young people are particularly vulnerable to unemployment during periods of economic and labour market softness, as they tend to have less education, skills and experience than their older counterparts and are therefore often the first to be retrenched by employers in times of economic difficulty. The youth unemployment rate has risen above 12.9 per cent in 2015, as some young Australians entering the workforce struggle to find new jobs.

# Challenge: Boosting Indigenous employment

Indigenous Australians experience low labour force participation and employment rates, and high unemployment rates, relative to the rest of the Australian population. In 2012-13, 40 per cent of the Indigenous working age population was not in the labour force, compared with 20 per cent of the non-Indigenous working age population. Furthermore, even among those who are participating, the unemployment rate for Indigenous people was significantly higher than for all Australians, at 22 per cent compared with 5 per cent. Improving education and labour market outcomes for Indigenous Australians is a priority for the Australian Government.

<sup>&</sup>lt;sup>1</sup> Hidden unemployment refers to the phenomenon of workers who would like to work becoming discouraged by poor labour market conditions and dropping out of the labour force, in the technical sense that they are no longer seeking employment on a regular basis.

# Challenge: Supporting job creation

Job creation was slow following the Global Financial Crisis, with Australia's unemployment rate rising above 6 per cent. This partly reflects the challenge of managing structural change between industries with varying labour requirements. Job creation continued to improve in 2015, with the current employment growth rate of 2 per cent above the decade average rate of 1.7 per cent. However, there is further to go. Strengthening job creation will require a strong commitment to boosting economic growth.

The Australian Government believes as many Australians as possible should enjoy the dignity and self-respect that comes with work and self-sufficiency, and restoring the rate of jobs growth to a level which brings down unemployment is essential to achieving that end.

# 3. Current policy settings and new commitments

The Australian Government is putting in place a range of new policy measures aimed at improving economic growth and reducing unemployment. The Government has committed to create one million new jobs over five years and two million new jobs over ten years. By cutting business costs and red tape, reforming workplace relations to bring balance back to the system, strengthening incentives to work and investing in both physical infrastructure and human capital, Australia aims to deliver more jobs and growth and bring the rate of unemployment (particularly long-term unemployment) down.

# **Broad economic settings**

Australia's commitments on broad macro and microeconomic policy will help to stabilise our economy, and create the conditions for private sector job creation. The Government's policy settings look to guide the budget back to a sustainable surplus at a responsible pace, lower business costs, boost incentives to invest and delivery productivity-enhancing infrastructure.

### Macroeconomic policy

The Australian Government remains committed to delivering on its fiscal strategy. This strategy aims to achieve budget surpluses, on average over the course of the economic cycle and is underpinned by the following policy elements:

- Investing in a stronger economy by redirecting Government spending to quality investment to boost productivity and workforce participation.
- Maintaining strong fiscal discipline to reduce the Government's share of the economy over time in order to free up resources for private investment to drive job and economic growth. The Government will reduce the payments-to-GDP ratio, and pay down debt by stabilising and then reducing Commonwealth Government Securities on issue over time.
- Strengthening the Government's balance sheet by improving net financial worth over time.

More than two decades of sustained economic growth and low and stable inflation have reduced economic uncertainty and facilitated private investment in Australia. The macroeconomic policy framework has played an important role in fostering this macroeconomic stability. The main pillars of this framework are a flexible exchange rate, an open capital account, an inflation-targeting independent central bank and fiscal policy that is focused on transparency and medium-term sustainability.

Australia's Growth Strategy provides a more detailed overview of Australia's macroeconomic policy framework.

#### Monetary policy

Australia's current monetary policy stance is accommodative, with the target policy rate set at a historically low level of 2.0 per cent. This current target reflects a reduction of 0.5 percentage points since February 2015, with this judged to be the appropriate policy to support the economy while keeping inflation within the target range of 2 to 3 per cent, on average, over the economic cycle. Monetary policy stimulus is supporting demand and will help economic growth to strengthen over time.

#### Fiscal policy

Australia's national, state and territory governments are undertaking fiscal consolidation at a measured pace, restoring the structural integrity of government finances over the medium term without undermining the economy's transition to broader-based growth in the near term. In structural terms, the Australian Government's 2015-16 Budget reported that the budget deficit is expected to reduce each year in the forward estimates, and is projected to return to surplus in 2019-20. The Government has set itself a target of reaching a surplus of 1 per cent of GDP by 2023-24, consistent with the medium-term fiscal strategy of running surpluses on average over the course of the economic cycle.

The 2015-16 Budget, which was announced on 12 May 2015, was focused on building jobs, growth and opportunity. It carefully balances the need for investment to enhance Australia's prosperity – by redirecting spending towards investments that boost productivity and workforce participation - with the need to repair the budget in a responsible and fair way. The Budget also contains a number of measures that improve the fairness of the tax and benefits system.

#### Regulation, finance, incentives, investment, innovation and entrepreneurship

The Australian Government makes the following policy commitments to increase competitiveness, reform regulation, strengthen incentives and support investment, innovation and entrepreneurship.

- Support small businesses and job creation through the \$A 5.5 billion Jobs and Small Business Package, including cutting the corporate income tax rate from 30 per cent to 28.5 per cent on 1 July 2015 for all businesses with an annual turnover under \$A 2 million.
- Invest \$A 50 billion in land transport infrastructure to 2019-20 and beyond. This contribution will support significant co-investment in new and upgraded infrastructure in partnership with state and territory governments and the private sector.
- Providing the right incentives and regulatory frameworks to enable businesses to access the resources they need to grow by building on the implementation of the Industry Innovation and Competitiveness Agenda.

The Australian Government believes that private enterprise and private investment are the key drivers of economic growth and national prosperity. Excessive regulation discourages business investment and entrepreneurialism, distorts investment decisions and damages productivity and jobs growth.

A key priority for the Australian Government is investing in jobs and growth. The Industry Innovation and Competitiveness Agenda (the Agenda) was introduced in late 2014, and lays the platform for this ambition by facilitating business competitiveness and focusing on our strengths. The Agenda has refocused industry policy away from supporting uncompetitive sectors to fostering industry growth and jobs through targeted investments in science and innovation. This is critical to ensuring Australia's competitiveness. It aims to build a culture of entrepreneurship that helps Australian industry and the science community work together to commercialise new products, processes and services. It also aims to make it easier and cheaper to do business in Australia, by reducing the burden of regulation and taxation, and opening the economy to greater domestic and international competition.

The Australian Government has implemented key flagship programmes that complement the Industry Innovation and Competitiveness Agenda including:

- The **R&D** Tax Incentive encourages industry investment in research and development by providing tax offsets for businesses undertaking eligible R&D activities. Over the forward estimates, the programme provides approximately \$A 10 billion in tax concessions for eligible R&D expenditure.
- The \$A 395 million Entrepreneurs' Programme works with entrepreneurs and small and medium businesses to improve their competitiveness and productivity; develop new commercially-viable ideas; and overcome barriers in bringing their ideas to reality. Practical advice provided by advisers and facilitators includes management skills; growth and training opportunities.
- The \$A 584 million Cooperative Research Centres (CRC) Programme supports industry-led collaborative research projects between researchers, industry and the community. The CRCs also promote cutting-edge research in universities and research institutions and provides science, technology, engineering and maths (STEM) graduates with hands-on industry experience.
- The \$A 225 million Industry Growth Centres Initiative aims to improve the productivity and competitiveness of five key growth sectors in the Australian economy (advanced manufacturing; food and agribusiness; medical technologies and pharmaceuticals; mining equipment, technology and services; and oil, gas and energy resources). Growth Centres will set the strategic vision for

their sector, and focus on improving collaboration and commercialisation; management and workforce skills; access to global supply chains; and regulatory burden.

The Government is also committed to cutting the costs on business from unnecessary regulatory burden, freeing business to create jobs while still achieving essential social and environmental goals. The Government's regulatory reforms are aimed at boosting competitiveness, productivity and job creation by reducing the regulatory burden that government imposes on businesses, community organisations and individuals. As of March 2015, the Government's regulatory reforms had reduced the cost of 'red tape' to businesses by \$A 1.6 billion, and a further \$A 800 million in reductions were planned.

According to the Global Competitiveness Index, taxation and regulation add significantly to the cost of doing business in Australia. The Government aims to strengthen incentives to invest, by reducing the costs of doing business and reforming the tax system; boosting job creation and increasing productivity and wages across all sectors. To achieve this, the Government plans to cut or abolish a range of taxes on business, and reduced the rate of company tax for all businesses with an annual turnover under \$A 2 million by 1.5 percentage points on 1 July 2015. The Government is also providing a 5 per cent tax discount for unincorporated small businesses.

The Government's Jobs and Small Business package announced in the 2015-16 Budget will help small businesses invest more, grow and employ more Australians. Over two million small businesses across Australia will be eligible for tax cuts, while improvements to business registration and expanded tax concessions on Employee Share Schemes will promote start-ups and energise entrepreneurship.

Investment in infrastructure is also a central part of the Government's jobs strategy. With resources sector investment forecast to ease over the next couple of years, Australia's strong investment in roads will help to fill the gap, creating jobs and improving infrastructure to support productivity and long-run growth. The Infrastructure Growth Package announced in the 2014-15 Budget will take the Government's total investment in transport infrastructure \$A 50 billion to 2019-20 and beyond. This investment, in partnership with state and territory governments and the private sector, will support significant co-investment in infrastructure projects across Australia. The package includes an Asset Recycling Initiative that will provide financial incentives to State and Territory governments to sell existing assets and reinvest the sale proceeds into additional productive economic infrastructure. This initiative has the potential to catalyse over \$A 30 billion of additional investment and contribute to the creation of a strong pipeline of projects.

# Labour markets and social protection

The Australian labour market has a range of areas for potential policy reform. This includes reforms to improve the efficiency of labour markets by restoring balance in the workplace relations system. There is also scope to examine Australia's social security system with a view to strengthening activation mechanisms and incentives to work, and ensuring everyone who can participate in work is required and encouraged to seek employment.

#### Labour market regulation

The Australian Government makes the following commitments to improve the operation of Australia's workplace laws.

- Re-establish the Australian Building and Construction Commission, to strengthen the rule of law in the construction industry and reduce the cost of building projects.
- Establish a Registered Organisations Commission to improve the governance of unions and employer organisations, in the interests of both workers and businesses.
- Changes to improve bargaining over greenfields agreements for new work sites.
- Remove the ability for unions to take industrial action as a 'first resort' option.
- The Productivity Commission will provide the Government with a thorough analysis of the existing system of labour market regulation, and the impacts it has on the economy, productivity and jobs by November 2015, which will help inform future policy development.

Australia's workplace relations system is unique in the developed world. While most of Australia's workforce has their wages and conditions set at the level of the individual enterprise, there is a safety net of awards providing for basic pay and conditions in all industries. The system is overseen by an independent body - the Fair Work Commission - which sets the minimum wages and working conditions in awards, and can act as an arbiter in industrial disputes.

Figure 1 shows the incidence of awards, individual arrangements (such as common law contracts) and collective agreements in the Australian labour market. This approach of decentralized bargaining between employers and employees underpinned by a safety net and an independent umpire has the benefit of allowing individual businesses to establish agreements that suit their specific circumstances, while providing employees with security in the labour market.

The Australian Government has established an independent review of the Fair Work laws, which will make recommendations on how the system can be further improved. The Australian Government will consider implementing recommendations which can help to boost growth and jobs, while balancing those goals against fairness and equity.

A more balanced workplace relations system in Australia will reduce the cost of doing business, and encourage investment and new jobs growth. Australia's policy commitments to strengthen bargaining and flexibility arrangements, and improve law and order in the construction sector, will work towards this end.

 Individual arrangement Collective agreement 50% 40% 30% 20% 10% 0% 2004 2006 2008 2010 2012 2014

Figure 1: Proportion of Australian workforce under different pay-setting arrangements

Source: Australian Bureau of Statistics, Employee Earnings and Hours, Australia, May 2014 (cat. no. 6306.0)

#### Workplace safety

Australia has a strong work health and safety regulatory framework. The development of nationally consistent work health and safety laws has sought to achieve greater consistency by merging nine legislative frameworks into one model package suitable for implementation in all Australian jurisdictions. The current model work health and safety laws were approved for adoption from 1 January 2012, and have been in seven of the nine Australian jurisdictions. Those jurisdictions that have not adopted the model laws have retained their original workplace health and safety legislation.

Australia has steadily improved its work health and safety performance over the last decade. Between 2003 and 2014 there was a 41 per cent decrease in the incidence rate of traumatic injury fatalities (see Figure 2). The rate of serious workers' compensation claims for injury and disease<sup>2</sup> has also declined by 32 per cent, from 16 claims per 1000 employees in 2000-01 to 11 in 2012-13.

The national, state and territory governments are currently finalising an examination of ways to improve the model work health and safety laws, with a particular focus on reducing regulatory burden. A full review of the model work health and safety laws is scheduled for 2016-17. There is also an ongoing focus on developing accessible and practical guidance to aid understanding and compliance, particularly for small business.

In terms of workers' compensation, all Australian jurisdictions provide no-fault coverage of eligible employees who are injured at work through statutory workers' compensation schemes. All Australian workers compensation authorities are working towards improving outcomes for injured workers, with a focus on a safe, timely and sustainable return to work.

Under the Australian Work Health and Safety Strategy 2012-2022, supply chains and networks are a national action area. The Australian Government is working with state and territory governments, industry and unions to promote improvements in work health and safety associated with the operation of supply chains. Over the course of the Strategy there will be a focus on disseminating information and advice on how improvements can be made in practice.

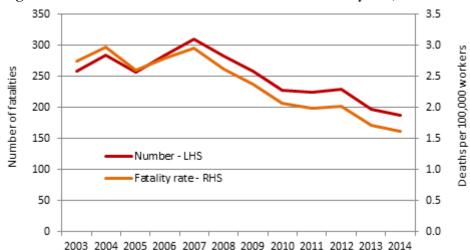


Figure 2: Worker fatalities: number of fatalities and fatality rate, 2003 to 2014

Source: Safe Work Australia. Work-related Traumatic Injury Fatalities (unpublished data), Australia, 2015

#### Social protection

Australia has a comprehensive system of social protection involving unemployment benefits, disability and age pensions, family assistance, and a universal health insurance scheme. Australia's system of transfer payments differs from most advanced countries in that it is funded through general taxation rather than a system of social contributions, and is not generally dependent on prior participation in work. It is tightly means-tested, with income support benefits generally conditional on the incomes and assets of applicants. This provides generous support to those who are unable to work, while aiming to maintain incentives to seek employment for those who can work, coupled with activation measures.

There is scope for reforms to improve workforce participation, encouraging all Australians who are able to work to participate in the economic life of the community, and to improve the sustainability of the social protection system. The Government commissioned a review of the welfare system to strengthen work incentives. The report recommended a new, simpler system with a strong employment focus to

<sup>&</sup>lt;sup>2</sup> Serious claims include injuries or diseases that result in one working week or more absence from work, excluding fatalities and claims relating to a journey to or from work or a recess period.

encourage people to work to their capacity, and strengthening individual, family and community capabilities.

Over the longer term, increasing the age of eligibility for access to the Age Pension and reducing the rate of indexation for other benefits will support labour force participation. Australians are living longer, healthier lives, and the number of people aged 65 and over is expected to more than double by 2055. Increasing the pension eligibility age will support workforce participation by mature age people, and help address the costs of an ageing population.

A 2014 Productivity Commission report into Childcare and Early Childhood Learning identified the need for changes to the current child care system to support increased workforce participation. In response, the Government announced the Jobs for Families package as part of the 2015-16 Budget. The Package is focussed on providing greater choice for Australian families by delivering a simpler, more affordable, more flexible and more accessible child care system with the objective of helping parents who want to work or work more.

The centrepiece of the Package is a new Child Care Subsidy, starting from 1 July 2017. The Child Care Subsidy will provide financial assistance to meet the cost of child care for parents engaged in work, training, study or other recognised activity. It will be better targeted than the current child care payments and provide more assistance for low and middle income families.

In addition to the Child Care Subsidy, the Child Care Safety Net will provide targeted assistance to child care services in disadvantaged communities and also disadvantaged or vulnerable families and children, to address barriers in accessing child care, while encouraging parents to enter and return to the workforce. A component of the Child Care Safety Net will provide additional assistance for families transitioning from income support to work and undertaking study or training.

#### Active labour market programmes

The Australian Government makes the following commitments to improve active labour market programmes:

- Under the new employment services model, jobactive, a network of organisations will provide tailored recruitment services to employers and flexible support to job seekers based on needs.
- From November 2015, wage subsidies will be simplified and the timing of payments will be more flexible. Most wage subsidies available to employers who hire, train and retain eligible job seekers will be worth up to \$A 6500.
- Disability Employment Services (DES) will be enhanced by:
  - providing young people with support earlier
  - providing support to people working in an Australian Disability Enterprise to secure employment on the open labour market
  - providing increased support to DES participants assessed as having the capacity to work between 23 and 29 hours a week
  - developing an online service centre, through a new JobAccess Gateway, will be developed for people with disability and employers.
- A one-year trial of a participant-driven employment assistance model for up to 200 young job seekers with mental illness in DES.

Australia's system of public employment services is run through a decentralised model, involving private and community sector providers delivering services funded by the Australian Government. The providers operate in a 'managed market', with incentives and reward payments for providers who succeed in placing job seekers in work. The system is 'streamed', with more generous services for those job seekers identified as facing greater barriers to finding work. There are three main open employment programmes: jobactive for mainstream job seekers, Disability Employment Services for people with disability or health condition, and the Community Development Programme for job seekers in remote areas.

The Government implemented fundamental reforms to Australia's employment services in 2015 to improve job outcomes for unemployed Australians. The key objective of the new jobactive employment services model is to promote stronger workforce participation by people of working age and help more job seekers move from welfare to work. To achieve this, the new model reinforces the principle of Mutual Obligation, targets assistance to job seekers needing the most help, improves the support that is available for businesses, fosters and rewards results rather than processes, and ended the process of 'training for training's sake' as an alternative to employment outcomes.

Disability Employment Services (DES) was introduced in March 2010 with a strong focus on sustainable employment. DES providers are contracted to deliver uncapped employment services for job seekers with disability and their prospective employers. This service includes individualised, tailored assistance with an emphasis on employment, skills development, education and training, and informed choice. DES has an outcomes-focussed fee structure and ongoing support in the workplace available for people who need support to retain their job.

These programmes are supported by other initiatives designed to encourage job seekers into work and improve their employability. Australians aged 18 to 30 who have been unemployed for 12 months or more will receive a \$A 2,500 Job Commitment Bonus if they commence work and remain in a job and off welfare for a continuous period of up to 12 months, along with a further \$A 4,000 if they remain in a job and off welfare for up to 24 months. An expanded Work for the Dole programme requires young people to participate in work-like activities for 25 hours per week for six months in every year in exchange for income support. Mature aged job seekers are encouraged to re-enter the workforce through the Restart programme. This programme provides a wage subsidy of up to \$A 10,000 to employers who hire an eligible mature age job seeker on a full-time basis for 12 months, with this payment being pro-rated for those who are employed on a part-time basis.

The Australian Government has established a Disability Employment Taskforce in response to Australia's poor employment outcomes among people with a disability, where only 52.9 per cent of people are participating in the workforce. The Taskforce will review the current disability employment services with a view to establishing a new National Disability Employment Framework for 2018 and beyond to improve outcomes. The new Framework would be more individualised and career focused, and invest in people to deliver what employers need. The Framework will take account of the full implementation of the National Disability Insurance Scheme in 2018-19 and the expiry of current DES contracts in March 2018.

#### Policy measures targeting labour market disadvantage

Australia takes a holistic approach to addressing issues of labour market disadvantage and equity. A range of groups face multiple barriers to participation in the labour market, including Indigenous Australians, women, people with disability, youth, the long-term unemployed, mature age Australians and people living in regions. The Australian Government works to address all of these issues through policies, programmes and anti-discrimination regulations.

#### Women

The Australian Government makes the following policy commitments to improve women's economic participation:

- A new Child Care Assistance Package will deliver a more affordable, flexible and accessible child care system helping parents, especially mothers, who want to work or work more.
- Reforming family payments by reducing the primary income threshold for eligibility for Family Tax Benefit Part B from \$A 150,000 to \$A 100,000 per annum.
- A Supporting Parents to Plan and Prepare for Employment measure will help parents undertake activities in preparation for returning to employment when their youngest starts school.
- Producing a comprehensive Tax White Paper. A key theme guiding the White Paper is improving incentives to work. It will examine the disincentives in the tax and transfer system, particularly for women with children.

While the gap between male and female labour force participation has narrowed over recent decades (see Figure 3), there are significant economic and social gains to be made from increasing women's participation further. Greater labour force participation can benefit women's family lives, retirement incomes, skills development and economic security, including their superannuation balances.

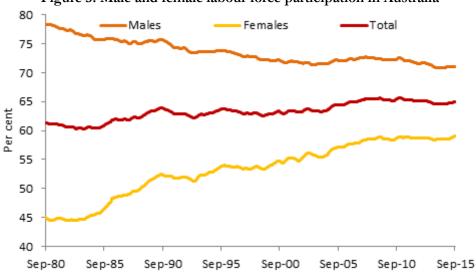


Figure 3: Male and female labour force participation in Australia

Source: Australian Bureau of Statistics, Labour Force, Australia, September 2015 (cat. no. 6202.0)

In response to a 2014 Productivity Commission report into Childcare and Early Childhood Learning, which identified the need for changes to the child care system to support workforce participation, the Government announced the Jobs for Families Package as part of the 2015-16 Budget. The Package is focussed on providing greater choice for Australian families by delivering a simpler, more affordable, more flexible and more accessible child care system with the objective of helping parents who want to work or work more. The Package will be delivered progressively from January 2016 with the commencement of the Nanny Pilot Programme, with other elements commencing through 2016 and into 2017.

Reforming the income support system to encourage women who can work to seek employment is also an important way to promote workforce participation. Adjusting eligibility for Family Tax Benefit Part B by limiting it to parents with a youngest child aged 12 or younger (16 or younger for single parents and couple grandparents) and lowering the primary earner income test threshold from \$A 150,000 to \$A 100,000 will encourage secondary earners to increase hours worked. Low income single parents will retain access to income support and Family Tax Benefit Part A.

Supporting employers to achieve gender equality in the workplace is also important. In February 2015, the Government made changes to the Workplace Gender Equality Reporting Framework, streamlining reporting requirements for employers with more than 100 employees to monitor and assess their gender equality performance.

In July 2015, the Government launched the Supporting Working Parents website and online resources which provide comprehensive information for employers and employees on workplace rights and obligations in relation to pregnancy, parental leave and return to work. Addressing the gap between the law and workplace practices was identified as the most effective strategy to reduce discrimination.

A new Supporting Parents to Plan and Prepare for Employment measure will commence on 1 April 2016, to help parents living in disadvantaged areas to undertake activities that prepare them for returning to employment by the time their youngest child goes to school. From 1 November 2015, employers that hire a parent who has been in employment services for six months or more will be eligible for a wage subsidy of up to \$A 6,500 over 12 months.

#### Youth

The Australian Government makes the following policy commitments to address youth unemployment.

- The Government will provide over \$A 300 million to implement a Youth Employment Strategy to prevent young people from becoming long-term unemployed.
- Job-ready job seekers aged under 25 will be subject to a four-week waiting period, including a requirement that they undertake pre-benefit activities, before they can receive income support.
- Job Commitment Bonuses totaling \$A 6,500 are available to job seekers who find a job and remain off welfare for a continuous period of up to 24 months.
- Job seekers will be able to undertake work experience for up to four weeks while they continue to receive income support, as part of a new National Work Experience Programme.

The Government is taking action to reduce youth unemployment. The Youth Employment Strategy aimed at employers and young job seekers includes a new Transition to Work programme service that will assist young people aged 15-21 who have disengaged from work and study and are at risk of long-term welfare dependence, particularly early school leavers.

Innovative models of intensive support will be trialled for key groups of vulnerable job seekers, including disadvantaged young people aged 15-24 with mental health concerns and vulnerable young migrants. The Government is also strengthening requirements for Early School Leavers aged 15-21 to ensure they are undertaking activities that maximise their chances of finding and keeping a job. Intensive, pre-employment support will be provided to improve the work readiness of young people and to help them into work (including Apprenticeships or Traineeships) or education.

The Government is working to increase the level of job-ready young people achieving employment outcomes and is replacing the previously announced six-month waiting period for young people under 30 with a four-week waiting period for job-ready young job seekers under 25 years of age. This new waiting period will establish clear expectations for job ready young people to accept available jobs, or move into education and training. Young people identified as facing specific barriers to work will not be required to serve the waiting period. Young people who return to full-time study will be able to access student payments, without a four-week waiting period in recognition of the importance of education and training in preventing future unemployment.

Young job seekers aged under 25 will also be required to complete pre-benefit activities within four weeks of applying for income support to help them find work and to demonstrate their commitment before receiving payment. These activities are designed to improve their job readiness and enhance their chances of finding employment.

Subject to the passage of legislation, from 1 July 2016, the minimum age of eligibility for Newstart Allowance and Sickness Allowance will be increased from 22 years to 25 years of age. New job seekers under 25 will instead be eligible for Youth Allowance, which is paid at a lower rate, placing all under 25 year olds on the same payment level, whether they are unemployed or studying full-time.

#### Indigenous people

The Australian Government makes the following policy commitments to address Indigenous unemployment.

- The Council of Australian Governments has in place a target to halve the employment gap between Indigenous and non-Indigenous Australians by 2018.
- The 2014-15 Budget invested \$A 4.8 billion to replace more than 150 individual programmes and services with five streamlined broad-based programmes under an Indigenous Advancement Strategy. Within the Jobs, Land and Economic Development Programme, the Australian Government is providing funding for both remote and mainstream employment initiatives including:
  - \$A 1.5 billion over three years to assist all job seekers in remote regions to participate in their community while preparing them to be job-ready. Funding also includes the development of Indigenous small business in remote areas of Australia.
  - Up to \$A 45 million to support new employer demand-driven Vocational Training and Employment Centres (VTECs).
  - Demand-driven funding to support local initiatives aimed at increasing job opportunities.

The vast majority of Indigenous job seekers are serviced by the mainstream employment service, jobactive. As the majority of Indigenous job seekers face more barriers to employment on average, they receive a higher level of servicing. Furthermore, there are a number of incentives to encourage effective servicing of Indigenous job seekers by jobactive providers including early access to a wage subsidy of up to \$A 6,500 after only six months in employment services. The jobactive model also features, for the first time, targets for increasing Indigenous employment outcomes which form part of employment providers' ongoing performance assessments.

To date, more than 4,000 Indigenous Australians have been guaranteed jobs through contracts signed with Vocational Training and Employment Centres (VTECs). These centres have been set up to provide support and employment to Indigenous job seekers in regions such as the south coast and Hunter regions of New South Wales, the Kimberley and the Pilbara in Western Australia, and north and central Queensland, as well as the capital cities.

Australian job seekers residing in remote regions receive employment assistance under the Community Development Programme (CDP). Around 85 per cent of CDP participants are Indigenous - many of whom reside in discrete small communities significantly distant from strong labour markets and services. The Government recently introduced a number of reforms to employment services in remote regions that further encourage job seekers to participate in work-like activities that help build their skills, and benefit their community. These activities allow job seekers to make a contribution to their communities, make them job-ready and place them on a pathway to employment. The reforms also provide incentives to employers in remote areas to look to remote job seekers to meet their workforce needs.

More than 3,000 Indigenous Australians have commenced in VTEC and are being trained for a guaranteed job. Of these 3,000 job seekers just over 2,000 have commenced in a job and are tracking towards a 26 week outcome. VTECs have been set up to provide support and employment to Indigenous job seekers across both mainstream and remote areas of Australia.

The Government is also working with large employers through the Employment Parity initiative to increase the number of Indigenous Australians employed in the private sector, with a target of 3 per cent of their employees being Indigenous by 2020, an increase of approximately 20,000 people. The Employment Parity Initiative aims to increase long-term employment for Indigenous Australians through an initial target of 20,000 Indigenous jobs by 2020. The Employment Parity Initiative targets companies with a significant national footprint which have the capacity to employ 400 Indigenous Australians or more over four years and which have a demonstrated commitment to workplace diversity and creating employment parity for Indigenous Australians.

A recent review of Indigenous Training and Employment Programmes has recommended a number of reforms aimed at improving employment and training services. The Government has unveiled two new reforms to significantly increase the development and growth of Indigenous businesses and employment. The Government is seeking to increase the proportion of Indigenous employees in the public sector by up to three per cent by 2018. A target of three per cent of Federal Government procurement contracts with Indigenous suppliers was also announced in March 2015.

#### Regional areas

Regional unemployment rates vary widely in Australia (see Figure 4 below). Young people's engagement work or study tends to decline as remoteness increases.

The Government is seeking to strengthen activation requirements and encourage the long-term unemployed to move to new areas of opportunity. The Relocation Assistance to Take Up a Job programme is designed to encourage labour mobility by providing relocation assistance. The programme provides practical and financial assistance to job seekers to relocate to take up ongoing work and to support employers by matching workers from outside their local areas. Job seekers who have been unemployed for 12 months or more are eligible for up to \$A 6,000 if they move to a regional area to take up a new job, or up to \$A 3,000 if they move to a capital city to take up a new job. Families with dependent children are eligible for up to an extra \$A 3,000 to help cover the additional costs of relocation. Funding is flexible and can be used for a range of relocation-related purposes such as two months' rent, removalist and travel costs.

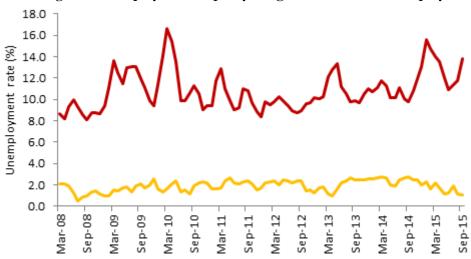


Figure 4: Regional unemployment disparity – highest and lowest unemployment rates

Note: Data are three month averages of original estimates Source: Australian Bureau of Statistics, Labour Force, Detailed - Electronic Delivery, September 2015 (cat. no. 6291.0.55.001)

#### Manufacturing workers

The Australian Government makes the following policy commitments to support workers in industries facing structural decline.

- A \$A 155 million Growth Fund is providing support to automotive workers during their transition to new jobs and accelerating private sector investment in regions facing pressure on their manufacturing sectors.
- Employment support to redundant workers through structural adjustment packages such as the Automotive Industry Structural Adjustment Programme; the Textile, Clothing and Footwear Structural Adjustment Programme and the BlueScope Steel Structural Adjustment Programme.

The Australian Government supports redundant workers to find alternative employment with immediate access to through a range of programmes such as jobactive, as part of an adjustment package tailored to that industry.

Manufacturing employment has been in general decline over recent decades, with automotive manufacturers set to close their Australian facilities in the next few years. To address the labour market consequences of these closures, the Government has announced a package to support job creation in regions facing significant job losses. This is in addition to the wide range of labour market services and programmes already provided by the Australian Government to unemployed job seekers.

A number of regional and remote areas have undergone a transition from being predominantly agricultural to having a greater focus on mining and construction. Other areas have seen a decline in agriculture that has not been offset by growth in mining. There will be employment effects as the mining industry transitions from the investment phase.

The Government's wide ranging industry initiative includes a \$A 155 million Growth Fund to transition automotive workers to new jobs and accelerate private sector investment in South Australian and Victoria. The Growth Fund will help workers build on existing skills and gain new skills that are transferable to other sectors, such as health services, tourism, education, food and agriculture and advanced manufacturing.

### Skills development

The Australian Government makes the following policy commitments to improve skills development.

- The Industry Skills Fund, to streamline training and better position Australian industry to succeed in a rapidly changing global economy, will deliver targeted training places and training support services over four years.
- The Government is placing industry at the heart of Australia's vocational education and training (VET) system as part of its VET agenda. The agenda is focused on improving job outcomes from skills training, lifting the quality of skills training, and raising the status of skills training as a pathway to a rewarding and highly-valued career.
- The Government is investing \$A 1.4 million in the Skills Checkpoint for Older Workers Pilot to trial the delivery of free skills analysis and career advisory services tailored to employed workers aged 45 to 54. These services will help this cohort assess where they are in their careers and offer guidance if a change in career direction is needed or desired.

Australia has a universal system of public schools, and broad vocational and higher education systems. The Australian Government plays a central role in the funding of all three tiers of education, and policy reform to strengthen education and training is ongoing. Educational attainment has increased rapidly in recent decades, and near-record numbers of students are enrolled in post-school education and training (see Figure 5).

Over recent decades, growth in demand for skilled labour has outstripped growth in demand for unskilled labour, both in Australia and in most other developed countries. Basic schooling remains essential to foster economic growth, as a workforce with a high level of foundation skills (such as literacy and numeracy) is more able to adapt to the dynamic shifts in the demand for skills that are typical of a modern economy. Investing in higher level skills is also essential, to foster productivity growth and support the strong service and primary industries Australia needs into the future.

Number of students in the public vocational Number of higher education students education and training system 1,000,000 2,000,000 900,000 1,900,000 800,000 1,800,000 700,000 1,700,000 600,000 1,600,000 500,000 1,500,000 2002 2004 2006 2008 2010 2012 2002 2004 2006 2008 2010 2012

Figure 5: Enrolments in post-school education

Source: Department of Education and Training, uCube - Higher Education Data Cube, National Centre for Vocational Education Research,

#### School education

The Government has introduced a range of funding and policy measures that will support improved outcomes for all Australian students. Significantly, since 2014, funding for government and non-government schools is determined on the same basis through a base per student amount plus extra funding to target disadvantage such as for students from lower socioeconomic backgrounds, students with disability, Aboriginal and Torres Strait Islander students, and for school size and location.

The Government recognises that while funding is important, national and international research indicates that it is not a sufficiently effective driver of improved outcomes by itself – countries that spend a high proportion of the GDP on education do not automatically produce high performing education systems. As a result, Australia's needs-based funding approach is supported by a focus on four key areas which have a significant impact on student achievement:

- teacher quality;
- school autonomy;
- engaging parents in education; and
- strengthening the curriculum.

International evidence shows that clear accountability for school results helps create a learning environment that encourages innovation and excellence from school leaders, teachers and students. Greater access to information has been shown to inform better decision making, enabling teachers, parents and students to make better informed choices about children's education. The Australian Government is investing in an improved performance information system to ensure quality data is available to track progress, inform policy development, evaluate interventions and hold education systems to account.

#### Apprenticeships, vocational training and higher education

#### <u>Apprenticeships</u>

The Australian Apprenticeships system supports skills formation in an employment context. As well as providing funding to state and territory governments to support apprenticeship training, the Australian Government also funds a range of incentives and personal benefits for employers and apprentices. The Government from 1 July 2015 established the Australian Apprenticeship Support Network, with up to \$A 200 million annual investment, to deliver a new generation of support services to Australian Apprenticeships participants to lift apprenticeship completion rates.

The Government is also supporting those learning a trade by providing concessional income contingent Trade Support Loans of up to \$A 20,000 over the life of an apprenticeship to assist with the cost of undertaking an apprenticeship.

#### Vocational education and training

Australia's vocational education and training (VET) system operates nationally by agreement between the Commonwealth, state and territory governments with input from industry. Governments provide funding, develop policies and contribute to regulation and quality assurance of the sector. Industry and employer groups contribute to training policies and priorities, and in developing qualifications that can deliver skills to the workforce.

The Australian Government provides significant funding to states and territories for VET. However, state and territory governments are responsible for the training systems within their jurisdictions, including student eligibility and access to public subsidies, and the setting of strategic priorities for the delivery of courses and qualifications.

The Government's VET policy agenda includes implementing new arrangements for developing and maintaining nationally-recognised and quality-assured competency standards and qualifications, to ensure they are driven by the needs of modern Australian workplaces. It also includes the establishment of the industry-led Australian Industry and Skills Committee to both provide industry with a formal role in policy development and oversee the national training system.

#### Higher education

The higher education sector is predominantly public, and funded through a combination of student contributions and government support – primarily from the Australian Government. A system of subsidised student loans - the Higher Education Loan Programme (HELP) - allows students (including those on low incomes who may otherwise be deterred by the cost) to defer fees while allowing limited public resources to be spread over a greater number of students.

The Australian Government is seeking to implement changes to higher education to create a system that is higher in quality, more accessible, more competitive and more sustainable.

To achieve these objectives, the Government remains committed to delivering policies that ensure our higher education sector delivers the educational opportunities and research outcomes Australia needs to succeed in the future. The Government is consulting with students, their parents, institutions, employers, Senators and other stakeholders to ensure ongoing, fair and sustainable support for an adaptive, world-class higher education system, with equitable access for students.

# 4. Report on the implementation of Australia's G20 **Employment Plan**

# A. Key economic and labour market indicators

Table 3: Key economic and labour market indicators

Key indicator	2008	2013	2014
GDP growth (real)	2.8	2.1	2.7
GDP per capita (2010 \$US constant price in PPPs)	\$US 41.863	\$US 43,842	\$US 43,978
Employment growth	2.8	1.0	0.9
Employment-population ratio (for 15-64)	62.7		60.7
Unemployment rate	4.2	5.7	6.1
Incidence of long-term unemployment	14.9	19.1	21.8
Participation rate (for population aged 15-64)	76.5	76.4	76.3
Participation rate (for population aged 55-64)	58.9	63.9	64.1
Participation rate (for population aged 65+)	9.4	12.1	12.3
Informal employment as a share of total employment	-	-	-
Temporary employment as a share of total employment	-	-	-
Sectoral composition of employment (as a % of total			
employment)			
Agriculture	3.2	2.6	2.8
Construction	9.2	8.8	9.0
Manufacturing (including mining)	12.4	11.7	11.4
Services	75.1	76.9	76.8

Source: ILO and OECD calculations for the G20 Employment Working Group

# B. Key policy indicators

Table 4: Key policy indicators

Key indicator	2008	2013	2014
Gini coefficient (income Gini)	0.336	$0.324^{1}$	$0.333^{2}$
Poverty (% below National poverty line)	$13.2^{3}$	13.8	n/a
Minimum relative to average wages of full-time workers	45.0	44.0	n/a
Collective bargaining coverage (% workers) (a)	54.0	61.0	n/a
Labour income share (%)	$54.8^{3}$	53.6	n/a
Non-agricultural labour income share (%)	55.4	56.0	n/a
School completion rate (year 12 attainment)	83.3	85.6	85.3
Social protection (% of elders receiving pension)	$82.7^{3}$	n/a	n/a
Social protection (% of workers covered by unemployment benefits)	62.6	60.12	n/a

<sup>1.</sup> Data is for 2012; 2. Data is for 2014; 3. Data is for 2007.

Source: ILO and OECD calculations for the G20 Employment Working Group, unless otherwise indicated.

<sup>(</sup>a) ILOSTAT. Estimations based on administrative, collective agreements and awards.

# C. Checklist of commitments

The following table provides a summary of the implementation of commitments made in Australia's G20 Employment Plan. See the Employment Plan for further detail on the policy commitments than is shown below.

Table 5: Checklist of Commitments in Employment Plan

	Policy Commitments	Implementation Status	Comments
Mac	croeconomic policy		
1	<ul> <li>To achieve budget surpluses, on average, over the course of the economic cycle.</li> <li>Investing in a stronger economy by redirecting Government spending to quality investment to boost productivity and workforce participation.</li> <li>Maintaining strong fiscal discipline to reduce the Government's share of the economy over time in order to free up resources for private investment to drive job and economic growth.</li> </ul>	The Australian Government is making good progress on implementing measures to improve its fiscal position and strengthen economic growth. The task of medium term fiscal repair is being balanced with new spending and lower taxes that are better targeted to boost productivity and participation.	Progress in implementing these macroeconomic policy commitments is discussed in greater detail as part of the reporting on Australia's G20 Growth Strategy.
Reg	ulation, finance, incentives, investment and entrep	•	
2	<ul> <li>Cut the cost to business of 'red and green tape' by \$A 1 billion by September 2014.</li> <li>Abolish the carbon and mining taxes</li> <li>From 1 July 2015, cut the corporate income tax rate from 30 per cent to 28.5 per cent for all businesses with an annual turnover under \$A 2 million.</li> <li>The Government is also providing a 5 per cent tax discount for unincorporated small businesses from 1 July 2015.</li> <li>Invest \$A 50 billion in land transport infrastructure to 2019–20 and beyond. In combination with contributions from state and territory governments and the private sector, this is a substantial investment in new and upgraded infrastructure.</li> </ul>	The Australian Government is making good progress in implementing these commitments. The Australian Government legislated the tax cuts for small business in May 2015.	Progress in implementing these policy commitments is discussed in greater detail as part of the reporting on Australia's G20 Growth Strategy.

	Policy Commitments	Implementation Status	Comments
	• Providing the right incentives and regulatory frameworks to enable businesses to access the resources they need to grow by building on the implementation of the Industry Innovation and Competitiveness Agenda.		
Lab	our market regulation		
3	<ul> <li>Changes to improve bargaining over greenfields agreements for new work sites.</li> <li>Remove the ability for unions to take industrial action as a 'first resort' option.</li> <li>Re-establish the Australian Building and Construction Commission, to strengthen the rule of law in the construction industry and reduce the cost of building projects.</li> <li>Establish a Registered Organisations Commission to improve the governance of unions and employer organisations, in the interests of both workers and businesses.</li> <li>The Productivity Commission will be tasked to undertake a thorough analysis of the existing system of labour market regulation, and the impacts it has on the economy, productivity and jobs. This review will help to inform the development of future policy in this area.</li> </ul>	Legislation to implement improved greenfields agreement negotiations and remove the ability for unions to take industrial action as a 'first resort' option was passed by the Senate on 13 October 2015, and is to be considered by the House of Representatives.  Legislation to introduce a Registered Organisations Commission and re-establish the Australian Building and Construction Commission was voted down by the Senate on 17 August 2015.  The Productivity Commission was tasked with the review in December 2014, and the Commission released its draft report for public consultation on 4 August 2015. The final report will be provided to the Australian Government in November 2015.	The Australian Government will consider the recommendations made in the Productivity Commission's final report once it is finalised, and will seek a mandate to implement any of the recommended reforms to Australia's workplace relations laws at the next federal election.

	Policy Commitments	Implementation Status	Comments				
Acti	ctive labour market programmes						
4	A new employment services model will be introduced on 1 July 2015 for most job seekers	The new jobactive employment services model was implemented on 1 July 2015					
5	Stronger Mutual Obligations will require job seekers aged up to 30 to complete 650 hours over 26 weeks (25 hours per week) and job seekers aged 30 and up to 60 to complete 390 hours over 26 weeks (15 hours per week) of an eligible activity. Job seekers under 50 years of age will undertake Work for the Dole as the principal activity.	Implemented on 1 July 2015					
6	Employment service providers will be able to offer employers a subsidy of up to \$A 6,500 to hire, train and retain a job seeker who has been unemployed for 12 months or more. Employers will be eligible for the first wage subsidy payment of up to \$A 3,250 after the job seeker is employed for six months with a second payment of up to \$A 3,250 after 12 months.	The wage subsidies were re-designed as part of the 'Growing Jobs and Small Business' package announced on 12 May 2015 in the Australian Government's 2015-16 Budget.  The wage subsidy changes will start on 1 November 2015.	Funding for all wage subsidies will be combined into a national pool. From 1 November 2015, eligible employers will receive up to \$A 6,500 over 12 months if they hire an eligible job seeker who is under 30 years of age, an Indigenous Australian, or a parent and been registered with Australian Government employment services for six months or more, or mature age and unemployed and on income support for six months or more. Employers of mature age job seekers under the Restart programme will receive up to an additional \$A 3,500 after 12 months employment, or \$A 10,000 in total. For all other job seekers, employers will be eligible for a wage subsidy if the job seeker has been registered with Commonwealth employment services for 12 months or more. Employers will be able to receive wage subsidy payments from the time the job seeker starts in the job and receive regular instalments to meet their business needs. The amount and timing of payments will be negotiated between the employer and employment services provider.				

	Policy Commitments	Implementation Status	Comments
Wor	men		
7	From 1 July 2015, a new universal paid parental leave (PPL) scheme will provide up to 26 weeks of support at the mother's replacement wage, up to an annual wage rate of \$A 100,000.	The enhanced PPL scheme is no longer proceeding.  The Government will redirect funds to support early childhood education and care and to repair the Budget.	The existing PPL scheme will continue to provide support for eligible mothers to take time off work to care for a newborn or recently adopted child.  Subject to the passage of legislation, from 1 July 2016, mothers receiving employer-provided paid maternity leave at a value greater than the total value of PPL will no longer be able to receive PPL. Employees who receive less than the total value of PPL from their employer schemes will receive a partial payment of PPL up to the value of PPL.
			The Jobs for Families Package, announced in the 2015-16 Budget, aims to help parents who want to work or work more. It is focused on providing greater choice for families by delivering a simpler, more affordable, more flexible and more accessible child care system.
8	Family payments will be reformed, including by tightening eligibility for Family Tax Benefit Part B (FTB-B). From 1 July 2015 families will no longer receive this payment when their youngest child turns six.	Legislation to limit Family Tax Benefit Part B to families with a youngest child aged under six is subject to Parliamentary consideration.	On 21 October 2015, the Australian Government announced that it would amend the measure so that Family Tax Benefit Part B to families with a youngest child aged under thirteen, rather than six. Legislation is subject to Parliamentary consideration.
9	The primary income threshold for eligibility for FTB-B will also be reduced from \$A 150,000 to \$A 100,000 per annum.	Implemented on 1 July 2015	

	Policy Commitments	Implementation Status	Comments
You	th		
10	The Government will introduce an expanded Work for the Dole programme for young people.	Implemented on 1 July 2015	
11	From 1 January 2015, young Australians aged up to 30 years with full work capacity will be subject to a waiting period of up to 6 months, after which time they will be required to undertake Work for the Dole activities before they receive income support. Those who take up approved full-time study will qualify for student income support, which will not be subject to this policy.	Measure replaced  As part of the 2015-16 Budget, the Australian Government announced that the income support element of the Stronger Participation Incentives for Job Seekers aged Under 30 would no longer proceed.	The measure has been replaced by the Four-Week Waiting Period/Rapid Activation for job-ready job seekers aged under 25. From July 2016, job-ready job seekers under 25 would serve the waiting period in which they would be required to do pre-benefit activities that help them prepare and find work.
12	From 1 July 2014, young Australians aged 18 to 30 years who have been unemployed for 12 months or more will receive a \$A 2,500 Job Commitment Bonus if they commence work and remain in a job and off welfare for a continuous period of up to 12 months, along with a further \$A 4,000 if they remain in a job and off welfare for up to 24 months.	Implemented on 1 July 2014	
13	The Government has introduced generous Trade Support Loans to ensure Australian apprentices will have the support they need to take up a trade and complete their training.	The programme was implemented on 1 July 2014.	
14	The Government will support additional higher education students.	This measure has not yet been passed by Parliament.	The Government is seeking to implement changes to higher education to create a system that is higher in quality, more accessible, more competitive and more sustainable. Current higher education funding arrangements remain in place while the Government consults further with the higher education sector and other stakeholders on reforms for the future.

	Policy Commitments	Implementation Status	Comments				
Indi	ndigenous people						
15	The Council of Australian Governments has in place a target to halve the employment gap between Indigenous and non-Indigenous Australians by 2018.	No progress on the target since November 2014	The Closing the Gap Report 2015 noted that there has been widening of the employment gap since 2008, from 21 to 28 percentage points. This was mainly driven by policy changes to cease non-remote Community Development Employment Projects (CDEP). The decline in CDEP participants between 2008 and 2012-13 accounted for 60 per cent of the decline in the Indigenous employment rate over this period.				
16	The 2014-15 Budget invests \$A 4.8 billion to replace more than 150 individual programmes and services with five streamlined broad-based programmes under an Indigenous Advancement Strategy. Employment initiatives fit within the Jobs, Land and Economy Programme (JLEP).	Measure underway.	There are several new initiatives within JLEP:  The Community Development Programme to deliver better participation and employment opportunities across remote areas  Vocational Employment and Training Centres to secure more than 5,000 sustainable jobs and provide job specific training and support services to job seekers  Employment Parity Initiative to increase the number of larger companies working towards, meeting or exceeding parity levels of employment including the achievement of a further 20,000 jobs by 2020  Australian Public Sector Targets to increase the number of Aboriginal and Torres Strait Islander people employed in the public sector  Commonwealth Indigenous Procurement which requires at least 3% of all new domestic Commonwealth contracts to be awarded to Indigenous businesses by 2020  Environmental management plans that				

	Policy Commitments	Implementation Status	Comments
			support land and sea management, creating employment.
17	Indigenous Outcomes Targets	Measure underway.	These are an important component of the jobactive Performance Framework. The targets are intended to drive stronger employment outcomes for Indigenous job seekers and ensure that providers are achieving outcomes for these job seekers at the same rate as other job seekers in their region.
Sup	port for workers in industries facing structural cha	ange	
18	The Government has implemented a \$A 155 million Growth Fund to transition automotive workers to new jobs and accelerate private sector investment in regions facing pressure on their manufacturing sectors.	This measure is in place.	
19	The Government also provides employment support to redundant automotive workers through the Automotive Industry Structural Adjustment Programme.	The Automotive Industry Structural Adjustment Programme is in place and will continue into the 2017-18 financial year.	
Skill	s development		
20	Further deregulation of the higher education sector will be achieved by removing fee caps and expanding the demand-driven system to bachelor and sub-bachelor courses.	Legislation to implement this commitment has been submitted to Parliament, but has not yet been passed.	
21	In the 2014-15 Budget the Australian Government announced the Industry Skills Fund to streamline training and better position Australian industry to succeed in a rapidly changing global economy. The fund will commence on 1 January 2015 and will deliver targeted training places and training support services over five years.	The programme has been implemented, with the fund opening for applications on 1 January 2015. The programme is being taken up by a range of eligible applicants.	

	Policy Commitments	Implementation Status	Comments
22	The Australian Government will invest up to	The Australian Apprenticeship Support Network	
	\$A 200 million annually to establish the Australian	commenced on 1 July 2015 and operates from	
	Apprenticeship Support Network to deliver a new	more than 400 locations in all states and	
	generation of support services to Australian	territories across Australia.	
	Apprenticeships participants to lift apprenticeship		
	completion rates.		

# D. Key policy commitments in the Employment Plan

The following table provides a summary of the actions which are being taken to address the five key employment challenges identified in Australia's G20 Employment Plan. These measures are discussed in greater detail in the Employment Plan.

Table 6. Employment challenges for Australia

Boosting labour force	Description
participation	Description
Nature of the Challenge:	Population ageing poses a challenge to many advanced countries, including Australia. The labour force participation rate for people aged 15 years and over is projected to fall to less than 63 per cent by 2054–55, compared with around 65 per cent today. This is expected to generate fiscal pressures through a smaller labour force and income tax base as well as increased demand for age-related payments and services. Improving workforce participation rates for groups with potential for higher participation is not only a pathway to boost Australia's productive capacity, but can improve equity and opportunity for all Australians.
Policy planned to meet the challenge:	The Australian Government's policy response to population ageing since the early 2000s has included a wide range of measures. These include:
	<ul> <li>Measures to encourage higher levels of fertility, as well as Australia's migration programme.</li> <li>Measures to encourage higher rates of labour force participation for all age groups, such as welfare reforms, tax-transfer system reforms to encourage delayed retirement, and reforms to foster higher levels of educational attainment.</li> <li>A wide range of reforms to support productivity growth, including changes to the tax system, investments in infrastructure and microeconomic reforms.</li> <li>The steps the Australian Government is taking to improve the sustainability of its fiscal position will also contribute to managing the impact of population ageing.</li> </ul>
Date of introduction and implementation timeline:	Ongoing. Measures have been introduced over recent decades, and policy settings will continue to be adjusted over time.
Result achieved:	As population ageing is a long-term issue, the full effects of policy reforms will not be felt for some time. Australia's female labour force participation rate in September 2015 was 58.9 per cent.
Coverage (number of persons affected)	Not applicable
Funds allocated	Not applicable

Addressing long-term unemployment	Description					
Nature of the Challenge:	Earlier this century, Australia achieved a substantial decline in long-term unemployment, which reached a 20-year low in July 2008. The number of long-term unemployed has since almost tripled. 'Hidden unemployment' is also relatively high, with many people giving up the search for work and becoming 'discouraged workers'					
	Addressing this problem is important both to ensure thousands of Australians do not face long-term exclusion from work, and to improve the long-term economic and fiscal outlook by avoiding the erosion of skills and job readiness caused by prolonged absence from the workforce.					
Policy planned to meet the challenge:	The Australian Government's measures to support higher rates of economic growth and job creation discussed elsewhere in this report will contribute to reducing long-term unemployment.					
	The new jobactive employment services model which came into effect on 1 July 2015 will provide improved support to assist long term unemployment people to enter employment. The Youth Employment Strategy announced in the 2015-16 Budget also includes measures which aim to prevent young people from becoming long-term unemployed.					
Date of introduction and implementation timeline:	Ongoing					
Result achieved:	The number of long term unemployed people has increased from 165,200 in September 2014 to 197,200 in September 2015. At this time around 26 per cent of unemployed people had been unemployed for 12 months or over.					
Coverage (number of persons affected)	All unemployed people can receive assistance through Australia's public employment services and other programmes. The level of support individuals are eligible for varies in accordance with their individual circumstances, including the barriers to employment they face.					
Funds allocated	Funding to assist long term unemployed people forms part of the general funding for Australia's employment services, and it is not practical to provide a separate total.					

Youth unemployment	Description
Nature of the Challenge:  Policy planned to meet the challenge:	Young people are particularly vulnerable to unemployment during periods of economic and labour market softness, as they tend to have less education, skills and experience than their older counterparts and are therefore often the first to be retrenched by employers in times of economic difficulty. Some young people entering the workforce struggle to find new jobs.  The Australian Government's policies to address youth unemployment include:  Public employment services, including the new jobactive service model  Establishment of the Youth Employment Strategy which is aimed at preventing young people from becoming long-term unemployed.  Income support policy settings designed to keep young people engaged in the labour market but also to encourage participation in education to build skills and qualifications.  Support for young people to complete their schooling and undertake post-school education  Other assistance to help youth to transition from education to employment, including supporting the provision of career advice.
Date of introduction and implementation timeline:	Ongoing
Result achieved:	The unemployment rate for persons aged 15-24 has declined from 13.7 per cent in September 2014 to 12.9 per cent in September 2015.
Coverage (number of persons affected)	Support is available for all young people, with the coverage of individual measures varying in accordance with their eligibility criteria.
Funds allocated	Funds are provided for a broad range of measures, and it is not practical to provide a total.

Boosting indigenous employment	Description
Nature of the Challenge:	Indigenous Australians experience low labour force participation and employment rates, and high unemployment rates, relative to the rest of the Australian population. In 2012-13, 40 per cent of the Indigenous working age population was not in the labour force, compared with 20 per cent of the non-Indigenous working age population. Furthermore, even among those who are participating, the unemployment rate for Indigenous people at this time was significantly higher than for all Australians, at 22 per cent compared with 5 per cent.
Policy planned to meet the challenge:	The Australian Government has a wide range of measures in place to support higher rates of employment for Indigenous Australians. These are outlined in Australia's updated employment plan, and include measures focused on Indigenous Australians as well as mainstream programmes such as jobactive employment services.
Date of introduction and implementation timeline:	Ongoing
Result achieved:	As noted in Table 3, the gap between employment rates for Indigenous and non-Indigenous Australians has increased over recent years.
Coverage (number of persons affected)	Varies by the eligibility criteria of individual programmes
Funds allocated	Funds are provided for a broad range of measures, and it is not practical to provide a total

Supporting job	Description
creation	
Nature of the Challenge:	Australia's unemployment rate has increased since reaching a low of 4.9 per cent in June 2011, though the rate of job creation is improving in most recent Australian Bureau of Statistics data. This partly reflects the challenge of managing structural change between industries with varying labour requirements. Further strengthening job creation will require a boost in job-rich economic growth.
Policy planned to meet the challenge:	As noted in this report and Australia's G20 Growth Strategy, the Australian Government is implementing a range of measures to support higher rates of economic growth and job creation.
Date of introduction and implementation timeline:	Ongoing
Result achieved:	The rate of employment growth has increased during 2015. Over the year to September 2015, the number of employed people increased by 2.0 per cent, up from the 0.6 per cent achieved in the year to September 2014.  The unemployment rate is expected to peak at 6½ per cent during the 2015-16 financial year, and then decline.
Coverage (number of persons affected)	Not applicable
Funds allocated	Not applicable

## E. Multi-year collective commitments

### Collective commitment to increase female labour force participation and quality of jobs

i) Address unequal treatment of men and women in the labour market (2014 Declaration priorities 5, 6)

The Australian Government is committed to jobs growth through a balanced and fair workplace relations framework that boosts productive, safe and fair workplaces and reduces barriers to employment. This includes concrete actions and legislative protections to advance gender equality in the labour market.

The Fair Work Act 2009 sets out specific standards for employment, including in relation to pregnant employees, unpaid parental leave and the right to request flexible work arrangements. It makes discrimination on the basis of sex, pregnancy, and family and carer's responsibilities unlawful, subject to certain exceptions, and protects employees who have workplace rights, like the right to take unpaid parental leave.

Federal, state and territory anti-discrimination laws also make it unlawful for an employer to discriminate against an employee on various grounds including sex, pregnancy, potential pregnancy, and family responsibilities. This applies to most employment relationships and across all stages of the employment relationship, from recruitment through to termination.

The Workplace Gender Equality Act 2012 provides a formal framework for all Australian employers with 100 or more employees to report to the Workplace Gender Equality Agency annually on gender equality indicators. The main objectives of the Act are to promote gender equality; support employers to remove barriers to the full and equal participation of women in the workforce and promote the elimination of discrimination in the workplace on the basis of gender. The Agency's role is to advise and assist employers in promoting and improving gender equality in the workplace.

Equal remuneration between women and men is one of the gender equality indicators in the Workplace Gender Equality Act 2012 and the Workplace Gender Equality Agency's programmes include a focus on improving pay equity outcomes for women. Activities include reporting on standardised questions on aspects of pay equity, campaigns, and educational materials and tools designed to raise the awareness of, and educating employers on, pay equity.

ii) Promote an enabling environment for gender equality in the labour market (2014 Declaration priorities 1, 2, 4, 10, 11)

Australia provides support for women throughout their education and working life, and recognises the importance of ensuring that women are strong contributors to Australia's future economy.

Females and males have equal access to all levels of education in Australia, including preschool, primary school, high school, vocational education and training and higher education. In 2014, the World Economic Forum Gender Gap Report ranked Australia number one in the world for the educational attainment of women. Successful transitions from education into long-term employment is a critical area for improving female participation, and the Government is supporting a range of initiatives to encourage females to consider pathways into careers traditionally dominated by men.

Employment services in Australia were reformed in 2015 to feature a new model of assistance, compliance and mutual obligation for unemployed people. The jobactive model acknowledges groups of people who face multiple barriers to workforce participation including women, people with a disability, young and mature job seekers, and the long-term unemployed. Key features of the model such as targeted assistance to job seekers needing the most help, and improved support for businesses, aim to promote stronger workforce participation.

A fundamental element of encouraging female participation is providing support to employees with caring responsibilities. Australia's first national Paid Parental Leave scheme was introduced in 2011, providing working parents with access to government-funded pay when they take time off from work to care for a newborn or recently adopted child. The scheme recognises a broad range of employment arrangements including full-time, part-time, casual, seasonal, contract and self-employed workers, and

further encourages gender equality by providing two weeks' pay to eligible working fathers or partners who take time off from work.

In the 2015-16 Budget, the Australian Government announced the Jobs for Families Package, with the objective of helping parents who want to work or work more. It is focused on providing greater choice for families by delivering a simpler, more affordable, more flexible and more accessible child care system.

To further support employees to in the workforce, the Australian Government encourages flexibility that allows employers and employees to make arrangements about working conditions that suit them. This helps employees maintain a work/life balance and can help employers improve the productivity and efficiency of their business. The National Employment Standards in the Fair Work Act 2009 include a right for eligible employees with at least 12 months of continuous service to request flexible working arrangements from employers. An employee may request a change in his or her working arrangements from an employer for a range of reasons, including parental or caring responsibilities, disability or experiences relating to domestic violence.

The Fair Work Act 2009 also introduced individual flexibility arrangements that can be made between an employer and an individual employee to vary the effect of terms of a modern award or enterprise agreement to achieve personalised working arrangements (for example, hours of work).

To supplement the legislative framework, the Australian Government also is working with business to raise awareness and drive cultural change through the Fair Work Ombudsman, the Australian Human Rights Commission and the Workplace Gender Equality Agency, including to normalise the culture of requesting and taking flexible working arrangements as a way of balancing work and family commitments.

For example, in July 2015 the Australian Government, though the Australian Human Rights Commission launched a new suite of guidance materials for employees and employers on rights and obligations related to pregnancy, parental leave and return to work. This includes supporting the right of women to take parental leave in an environment free from discrimination and when returning to work, providing parents of school age children with the right to request flexible work arrangements from employers.

The Women's Leadership and Development Strategy funds organisations and agencies that undertake projects to improve gender equality through advice and support for women's economic empowerment and opportunity, safety, and leadership.

Data on gender equality is gathered through multiple expert groups in Australia. Under the Gender Indicators initiative, the national data agency (Australian Bureau of Statistics) provides a summary of gender disaggregated data in six domains: Economic security, Education, Health, Work and family balance, Safety and justice, and Democracy, Governance and Citizenship. They have been developed to provide a central access point for gender specific data to explore differences in the situation of women and men in Australia.

The Workplace Gender Equality Agency uses reporting data to target the information campaigns and educational materials aimed at raising awareness and educating employers on how to improve gender equality outcomes in their workplace. Data is also used by the Agency to develop educational benchmark reports for employers, helping them to understand their relative gender equality performance against comparison groups, and to identify areas for improvement. The Agency has also developed a publically available interactive Data Explorer, and each year releases the findings from the preceding reporting year.

iii) Make work pay, improve job quality and reduce informality (2014 Declaration priorities 7, 8, 9)

Australia has a comprehensive system of social security payments and income support for individuals in need. The income support system includes a range of incentives and support for participation including employment services, child care subsidies and incentives built into rates and means test settings.

The Australian Government provides services and support to improve the lifetime wellbeing of Australian people and families, and encourages independence and economic and social participation. The highly targeted payments system prioritises people and families who are most likely to have poor lifetime

outcomes. There are numerous programmes designed to combat poverty and social exclusion, with support provided under three broad categories:

- direct payments through the Department of Human Services and other agencies; these include the Age Pension, the Disability Support Pension and the Newstart Allowance
- working with states and territories on outcomes in shared policy areas, including housing, homelessness, disability services, concessions and children's welfare
- funding organisations to deliver residential and community services that support families and individuals according to their needs.

While Australia has a highly formalised economy and comprehensive social protection, the informal economy is a significant issue globally, including for many countries in the Indo-Pacific region. Australia engages with this issue through its participation in the International Labour Organisation (ILO). For example, the Australian Government supported the adoption of a new Recommendation at the 2015 International Labour Conference concerning the transition from the informal to the formal economy. The promotion of gender equality and non-discrimination is one of the guiding principles of this Recommendation that will serve as non-binding guidelines for national action by ILO member States.

The Australian Government believes that Australians deserve healthy, safe and productive working lives and is working to improve health and safety at work for all Australian workers. Australia's work, health and safety laws set out employers' obligations to ensure, for example, so far as is reasonably practicable, that the workplace is safe for all workers including employees, contractors and others at the workplace.

The Australian Government is continuing work towards a gender diversity target where women hold at least 40 per cent of Commonwealth Government board positions. Equally, 40 per cent of these positions are to be held by men, and the remaining 20 per cent can be held by either gender. Demonstrated suitability and merit remains the driving principle of all appointment processes and diversity policy, as well as ensuring Commonwealth Government board positions are filled by the best candidates Australia has to offer.

#### iv) Promote entrepreneurship (2014 Declaration policy priorities 3)

Australia is a nation of entrepreneurs, and has a larger proportion of the population starting a small business than almost any other developed country in the world. The government supports entrepreneurship through a range of measures available to both women and men.

The Jobs and Small Business package in the 2015-16 Budget included a range of initiatives to further boost entrepreneurial endeavours, such as streamlining business registrations and removing obstacles to crowd sourced equity funding.

For eligible job seekers, the New Enterprise Incentive Scheme provides accredited small business training, business mentoring, and income support to help them establish a new small business. The scheme has been running for 30 years and has assisted over 150,000 job seekers Australia wide.

The Australian Government also offers assistance to small business owners through a range of free tools and resources such as the business gov.au website and the National Small Business Support Line.

In addition, the Government funds a suite of microfinance initiatives under the Social Services portfolio, to support individuals and families on low incomes to access safe and affordable funds and build their financial capability, including a new focus on the next stage of building microenterprise and supporting microenterprise development. Individuals on a low income also benefit from services such as advocacy, referral, financial literacy support and education to strengthen their capacity to manage their money.

In 2015 the Australian Government launched a 'Women's Money Toolkit', a free online resource to provide women with knowledge and confidence to manage their finances and achieve their financial goals. The toolkit provides specific financial guidance for women who are having a baby, caring for others, buying a home, dealing with illness and disability and family breakdown.

### Key indicators of gender gaps in the labour market

Table 7: Gender gaps in labour market outcomes in Australia

Labour force participation rate (15/16-64 year olds)			Employment / population ratio (15/16-64 year olds)			Incidence of part-time employment <sup>a</sup>				Incidence of senior managers				Gender pay gap <sup>c</sup>				
2012		2	2014 2012		2012	2014		2012		2	2014		2012		14	2012	2014	
Men	Women	Men	Women	Men	Women	Men	Women	Men	Women	Men	Women	Men	Women	Men	Women	13.8	18.0	
82.5	70.4	82.2	70.5	78.1	66.6	77.1	66.1	12.0	37.6	12.8	37.5	15.4	9.7	15.7	10.0	10.0	10.0	

a) Proportion of employed persons (aged 15/16-64) who work part-time, based on a 30-usual-hour cut-off in the main job.

Table 8: Gender gaps in opportunities in Australia

treatment	Differences in legal treatment for men and women <sup>a</sup>		Time spent in unpaid work (minutes per day) <sup>b</sup>		PISA reading performance PISA mathematics performance		Percentage of the population that has attained tertiary education (25-64 year olds) <sup>c</sup>				Total weeks of paid leave available for fathers		Total weeks of paid leave available for mothers		Preschool enrolment rate among children aged 3-5 years		
2012	2014	2014 or latest year available		2012		2012		2012		2014		2012	2014	2012	2014	2012	2014
		Men	Women	Boys	Girls	Boys	Girls	Men	Women	Men	Women						
2		172 311		495	530	510	498	45.0	37.5	43.9	35.1	0	2	18	18	64.8	

a) This indicator considers differences in treatment by law of men and women and provides an aggregate count across 21 areas for married and unmarried women and for 5 areas that only apply to married women (the maximum score would thus be 47), including: application for a passport; travel outside the country; signing a contract; being head of household or family; having ownership rights over property; working the same night hours; having the same statutory retirement age; and, absence of gender or sex discrimination in the constitution.

Sources: Data collated by the ILO/OECD for the G20 Employment Working Group meeting in July 2015, unless otherwise indicated.

b) Data refer to legislators, senior officials and managers - corresponding to category 1 of the International Standard Classification of Occupations 08 (ISCO-08).

c) The OECD defines the gender wage gap as male minus female median wages as a proportion of male median wages. The most recent figure presented in the table is for 2013 (latest OECD data). Sources: Data collated by the ILO/OECD for the G20 Employment Working Group meeting in July 2015, unless otherwise indicated.

b) The data are derived from time-use surveys.

c) Tertiary education refers to all type-A and type-B programmes.

# Commitment to promote better employment outcomes for youth

As noted in this report, Australia has a wide range of measures in place to help young people to prepare for employment and support their transitions into the workplace. The following table provides a summary of the implementation of the measures identified in Australia's G20 Employment Plan. In addition to the employment policy measures noted in section C of the table below, the Australian Government's broader policy measures to improve economic growth and reduce unemployment will also contribute to improving job opportunities for youth.

Table 9. Monitoring Progress: Tracking New Policy Developments: Youth Employment

	Policy Instrument	Objectives	Description	Implementation timeline	Outcomes to date
St	rengthen the education	system and prepare all young people for the world	d of work		
	Australian Apprenticeship Support Network	The Australian Apprenticeship Support Network will deliver a new generation of support services to Australian Apprenticeships participants to help improve apprenticeship completion rates.	The Australian Government is investing up to \$A 200 million annually.  Apprenticeship Network providers operate in metropolitan, regional and remote centres in all states and territories of Australia.	The network was established on 1 July 2015	The Apprenticeship Network has been in place since 1 July 2015 and supports apprentices from a network of more than 420 locations nationally.
Α.	Trade Support Loans	The Programme provides financial support to eligible Australian Apprentices to assist them with expenses associated with living, learning and completing an apprenticeship and helps them focus on completing a trade qualification.	Trade Support Loans provides support to eligible apprentices undertaking a qualification listed on the Trade Support Loans Priority List. This includes key trade occupations such as electricians, plumbers, carpenters, hairdressers and motor mechanics. The programme operates on a demand driven basis.	The programme has been implemented and is operating successfully. The Trade Support Loans Bill 2014 received Royal Assent on 17 July 2014 and the Programme commenced on 21 July 2014.	As at 30 June 2015, 26,608 Trade Support Loan applications have been received and processed, with 145,461 payments made to apprentices.
	Higher Education and Research Reforms	The proposed higher education reforms would extend the demand driven university funding system to sub-bachelor courses and to courses delivered by approved private and non-university higher education providers.	The Government will support additional higher education students through the reforms.	Implementation is subject to Parliamentary approval. Current funding arrangements remain in place while the Government consults further with the higher education sector and other stakeholders regarding reforms.	

	Policy Instrument	Objectives	Description	Implementation timeline	Outcomes to date
Pro	ovide effective support	to unemployed young people to find work			
	Youth employment strategy, including:  Transition to Work service  Youth Employment	The Transition to Work service supports young people aged 15-21 who are not in employment or education by providing intensive, pre-employment support to improve their work readiness and to help them into work (including Apprenticeships or Traineeships) or education.	\$A 331 million over four years	Elements of the Youth Employment Strategy will be progressively implemented from 1 January 2016.	
В.	Innovations	Youth Employment Innovations provide funding for not-for-profit organisations to trial innovative and localised programmes to support disadvantaged young people gain employment, remove barriers to employment, and retain employment.			
	Expanded Work for the Dole programme	Work for the Dole provides activities where young job seekers can gain skills and experience that gives back to the community and help them find a job.	Funding incorporated as part of the jobactive public employment services model.	Implemented as part of jobactive on 1 July 2015	
	Rapid Activation for job ready job seekers aged under 25	Require job ready job seekers aged under 25 to complete pre-benefit activities to demonstrate that they are doing all they can to find employment before they become eligible for income support.		To be implemented on 1 July 2016	
Im	prove job opportunition	es			
	National Work Experience Programme	The National Work Experience Programme will assist young job seekers in particular to develop practical skills, gain workplace experience and better connect them with real jobs	The Programme will vary existing unpaid work experience arrangements to provide stronger incentives for employers to offer work experience and employment opportunities to job seekers.	The new arrangements will come into effect on 1 October 2015	
C.	Job commitment bonus	The Job Commitment Bonus will provide a payment of \$A 2500 to eligible young Australians aged 18 to 30 who are long term unemployed, if they find and keep a job and remain completely off welfare for a continuous period of 12 months.  Eligible young people will receive a further payment of \$A 4000 if they remain in a job and off welfare for a continuous 24 month period.	\$A 224.5 million over four years	Programme commenced on 1 July 2014 with first payments being made to eligible young people from July 2015	

## Key indicators of youth employment outcomes

**Table 10: Youth employment outcomes** (15-24 year olds unless indicated otherwise)

	Employment/population ratio			Unemployment rate			Incidence of long- term unemployment			involu	cidence ntary pa nployme	rt-time	Proportion of youth not in employment, education or training (NEET)		
	2007	2010	2014	2007	2010	2014	2007	2010	2014	2007	2010	2014	2007	2010	2014
Australia	64.1	60.5	57.7	9.4	11.5	13.3	9.9	12.7	17.6	13.4	15.6	17.0	8.7	9.7	10.9

a) Proportion of employed persons (aged 15/16-64) who work part-time for involuntary reason, based on a 30-usual-hour cut-off in the main job. Sources: Data collated by the ILO/OECD for the G20 Employment Working Group meeting in July 2015.

#### Commitment to promote safer and healthier workplaces (OSH)

This section provides a summary of the key Australian occupational safety and health measures undertaken since November 2014 which are relevant to the policy principles adopted by G20 Labour and Employment Ministers at their meeting in September 2014.

A. National action that strengthens national policies, systems, programmes and strategies to improve occupational safety and health. (Commitments 1, 2, 3)

### Examination of the model Work Health and Safety laws

In May 2014 the Council of Australian Governments (COAG) asked state and territory ministers responsible for work health and safety to examine ways to improve the model work health and safety (WHS) laws with a particular focus on reducing regulatory burden.

Safe Work Australia assisted ministers by drafting a report and accompanying Regulation Impact Statement identifying options for their consideration.

### Codes and guidance

Safe Work Australia is working to ensure supporting material for the model WHS laws is clear and practical and that all sectors of business including small business are considered, without compromising safety standards or imposing additional regulatory burden.

During the reporting period Safe Work Australia published supporting material for:

- construction —safe work method statements, work of a minor nature and workplace induction training
- handling isocyanates
- workplace vibration
- managing risks of exposure to solvents in the workplace
- managing the risks of diesel exhaust, and
- identifying and handling low density asbestos fibre board.

The following supporting material is expected to be published shortly:

- managing risks in stevedoring
- high risk licensing material for dogging, vehicle loading cranes and bridge and gantry cranes
- chemicals in shipping containers
- split rim tyres, and
- revised guidance on incident notification and workplace bullying

Published supporting material will be reviewed every five years from its publication date, or sooner if there are changes in legislation or work practices relevant to the publication. The first of the five-yearly reviews are set to commence in December 2016.

### High risk work licensing

The model WHS Regulations identify 29 types of high risk work (HRW) activities that require a licence. To ensure that workers are trained and competent to undertake HRW in workplaces, Safe Work Australia endorses the units of competency against which candidates are trained and the national assessment instruments (NAI) that must be used by accredited assessors to assess a candidate's competency.

Safe Work Australia continued its ongoing management role of the NAI by completing a revision of all 29 HRW NAI. Safe Work Australia also continued its engagement with Industry Skills Councils, assisting with the translation of the 29 HRW units of competency into the new vocational education and training

(VET) endorsed units of competency template as a part of the COAG training package reforms that are anticipated to be completed in 2015–16.

#### Good Work Through Effective Design Project

Good Work Through Effective Design is a collaborative project being undertaken as part of implementing the Australian Work Health and Safety Strategy 2012-2022 (the Australian Strategy). Good design activities aim to eliminate or minimise hazards and risks through the better design of work, structures, plant and substances. Evidence has shown that good work design is a critical factor in making workplaces healthier, safer and more productive.

The first stage of the Good Work Through Effective Design project has been completed with the development of 10 principles and a supporting handbook. These items describe why it is important, what should be considered and how it can be achieved. They will assist those who have specific design duties under work health and safety laws and people with responsibility for designing work processes and systems.

Stage two, to develop supporting resources for use by those designing work is underway. These resources will demonstrate the application of the principles in practice, for example during organisational restructuring and designing work to manage fatigue risks.

- National action that supports international collaboration and development, sharing and application of knowledge on OSH. (Commitments 6, 7, 8)
- National action that targets measures to improve OSH conditions for priority safety and health hazards, high risk sectors, SMEs, supply chains and vulnerable workers. (Commitments 4, 5, 10)

#### Australian Strategy Virtual Seminar Series

Safe Work Australia piloted a free online programme—the Australian Strategy Virtual Seminar Series (VSS)—during the 2014 Safe Work Australia Safety Month (Safety Month) which occurs in October. The VSS is Safe Work Australia's innovative approach to delivering key business objectives including supporting the implementation of the Australian Strategy and promoting community awareness and knowledge of WHS.

National and international industry experts, academics and business leaders shared their knowledge and insights in 39 items, including videos, live panel discussions, infographics and new publications. The series showcased the latest WHS thinking, developments, innovations and research on the themes of leadership and culture, responsive and effective regulation, the Agriculture and Road transport industries, and responding to challenges for small business. This material was viewed over 65 000 times (1 October 2014 - June 2015) by people around Australia and overseas.

Since its release Australian and international universities, Registered Training Organisations and individual businesses have developed learning activities based on the content.

Using multiple delivery platforms, the Virtual Seminar Series remains accessible to everyone, anytime, anywhere, with content streamed to mobile devices as well as workstations, and available on a dedicated YouTube channel.

Supply chains and networks will be a focus for the 2015 Virtual Seminar Series which is scheduled to occur during Safety Month in October 2015.

# Key indicators of OSH outcomes

Table 11: Monitoring progress: Tracking policy developments with safer and healthier workplaces

Key indicators	2013 (base)	2014			
General indicators					
Occupational injury and disease rates (frequency rate or incident					
rate)					
<ul> <li>Occupational fatal injuries</li> </ul>	1.71	1.61			
<ul> <li>Occupational non-fatal injuries</li> </ul>	8.1	7.3			
Occupational disease	2.9	2.5			
Policy indicators					
Workers covered by OSH legal protections (% of workers)	100%	100%			
Workers covered by employment injury insurance or program (% of workers)	92% (workers' compensation coverage)	92% (workers' compensation coverage)			
Inspectorate responsible for OSH enforcement (number of "full time equivalent" OSH inspectors )	n/a (responsibility of jurisdictions)	n/a (responsibility of jurisdictions)			
Enterprises with health and safety committees, established consistent with national law (% of enterprises)	n/a	n/a			
Enterprises implementing occupational health and safety management systems (% of enterprises)	n/a	n/a			
Workers covered by basic occupational health services (% of workers)	n/a	n/a			
OSH training integrated in to job training and skills development programmes (% of training programmes)	n/a	n/a			

Source: Safe Work Australia, ILO

# F. New policy commitments

The following table provides a summary of the key new employment measures announced by the Australian Government since November 2014. Further detail on these measures is provided earlier in this document as part of Australia's G20 Employment Plan 2015.

New policy measure	Description	Rationale*
<b>A.</b> Jobs and Small Business Package	<ul> <li>The \$A5.5 billion package was announced in the 2015–16 Budget, and includes:</li> <li>Tax cuts for small businesses</li> <li>A measure to allow all small businesses to immediately deduct purchases of eligible business assets worth up to \$A 20,000 until 31 June 2017</li> <li>Measures to encourage entrepreneurships</li> <li>Measures to help employers take on unemployed job seekers</li> <li>Measures to help young disengaged youth become job ready (noted separately below)</li> </ul>	The Jobs and Small Business Package aims to help small businesses invest more, grow and employ more Australians. Over two million small businesses will benefit from the tax cuts included in the package
<b>B.</b> Youth employment strategy	<ul> <li>The Youth Employment Strategy was announced as part of the Jobs and Small Business Package. It includes:</li> <li>a new Transition to Work service that will assist young people aged 15-21 who have disengaged from work and study and are at risk of long-term welfare dependence, particularly early school leavers.</li> <li>Intensive support trials for key groups of vulnerable job seekers</li> <li>The introduction of a four week waiting period for job seekers aged under applying for Youth Allowance (other) or Special Benefit, and placed in Stream A with a jobactive provider;</li> <li>Strengthened requirements for early school leavers to help improve outcomes for these young people by ensuring they are working or studying.</li> </ul>	The Youth Employment Strategy seeks to improve youth employment outcomes, with a focus on preventing young people from becoming long-term unemployed.
<b>C.</b> Jobs for Families Package	<ul> <li>The package was announced in the 2015-16 budget, and includes:</li> <li>A new Child Care Subsidy, starting from 1 July 2017</li> <li>A Child Care Safety Net to provide targeted assistance to child care services in disadvantaged communities and also disadvantaged or vulnerable families and children</li> <li>A two year Nanny pilot programme commencing in January 2016 to inform consideration of how care in the family home can be supported beyond the pilot period.</li> </ul>	This package will provide greater choice for Australian families by delivering a simpler, more affordable, more flexible and more accessible child care system with the objective of helping parents who want to work or work more.
<b>D.</b> Disability Employment Services	Enhancements will be made to the Disability Employment Services (DES) programme to improve the assistance for young people, people employed in an Australian Disability Enterprise, DES participants who have been assessed as having the capacity to work between 23 and 29 hours. An online JobAccess Gateway will be developed for people with disability and employers.	These measures aim to better support job seekers with disability and their employers.

New policy	Description	Rationale*
measure		
E. Indigenous	The 2014-15 Budget investment of \$A 4.8 billion includes several new initiatives including the	These measures aim to create greater
measures	Community Development Programme; The Employment Parity Initiative; Commonwealth	participation and employment
	Indigenous Procurement; and environment programmes.	opportunities for Aboriginal and Torres
		Strait Islander peoples